

### Single sink - Stainless Steel

38 650 003



- under-mounted
- 650 x 400 mm
- sink depth 175 mm
- suitable for base units 800 mm

10 405 003-85

• radius 12 mm

Drain and overflow set not included in the scope of supply. See Required miscellaneous.

Drain and overflow set not included in the scope of supply. See Required miscellaneous.

#### Required miscellaneous



Pop-up waste and overflow with electronic control - Stainless Steel •31/2" electronic drain valve (TouchFlow)

10 410 003-85



Required miscellaneous

Pop-up waste and overflow closable by hand - Stainless Steel •31/2" drain valve closable by hand

10 400 003-85

Required miscellaneous



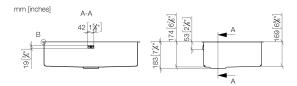
Pop-up waste and overflow with knob - Stainless Steel

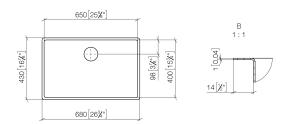
•31/2" strainer waste valve



# Single sink - Stainless Steel

### 38 650 003

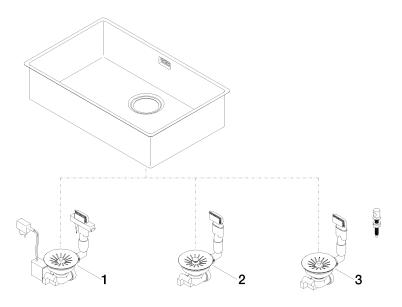






# Single sink - Stainless Steel

38 650 003



# Spare parts list

No.	Item Number	Name	Quantity used	Delivery time
1	10 410 003-85	Pop-up waste and overflow with electronic control - Stainless Steel	1	2
2	10 400 003-85	Pop-up waste and overflow closable by hand - Stainless Steel	1	2
3	10 405 003-85	Pop-up waste and overflow with knob - Stainless Steel	1	2